

County of Orange Registrar of Voters



VOTE EASY. VOTE EASY. VOTE SECURE. ORANGE COUNTY REGISTRAR OF VOTERS



2024 Presidential General Election Media Briefing

October 2, 2024



Housekeeping

- Please mute yourself unless speaking
- May raise your hand to ask a question or submit a question in the chat
- Please type your name and media organization in the chat

Welcome & Introductions



- Bob Page, Registrar of Voters
- Registrar of Voters Staff





- 2024 Presidential General Election and Important Dates
- Mailing of County Voter Information Guides and Ballots
- Election Security
- Online Data Available
- Media Opportunities Schedule
- Expanded Ballot Processing Capacity

2024 Presidential General Election



- Wednesday, September 25, 2024: Voter Information Guide Mailing Began
- Monday, October 7: Vote-by-Mail Ballot Mailing and Early Voting Begins
- Monday, October 21, 2024: Last Day to Register to Vote
- Saturday, October 26, 2024: Select Vote Centers Open
- Saturday, November 2, 2024: All Vote Centers Open
- Tuesday, November 5, 2024: Election Day/Last Day to Vote
- Tuesday, December 3, 2024: Certify Election Results



- Amended in Senate to add urgency provisions specific only to the 2024 Presidential General Election regarding deadlines for Vote-By-Mail signature cures and completion of the canvass.
 - Signature Cure Deadline 5 p.m. on Sunday, Dec. 1
 - Certification Deadline no earlier than Tuesday, Dec. 3
- Signed into law by Governor Newsom on Sept. 22.

Post-Election Canvass Activities



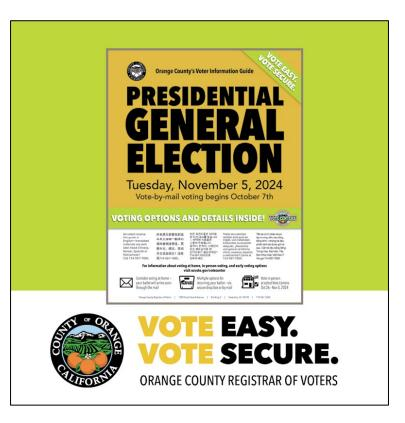
28-Day Canvass Period

- Process and count VBM Ballots
- VBM Ballots postmarked by Election Day received within seven days of Election
- Provisional Ballots (including Same Day Voter Registration ballots)
- Signature verification and signature cure process
 - Allowed to cure signature up to two days before the County certifies results.
- Post-election Audits and Tests



County Voter Information Guides and Ballots

- Voter Information Guides (VIG) mailing began September 25
- View & download by visiting <u>ocvote.gov/VIG</u>






County Voter Information Guides and Ballots

- Vote-by-Mail ballots starting October 7
- Track your Vote-by-Mail ballot





2024 Presidential General Election



- All registered voters will receive a Vote-By-Mail ballot
- 184 Vote Centers
 - 38 open for 11 Days
 - 146 open for 4 Days
 - 23 with a drive thru ballot drop off
 - 5 pop-up voting events
- 123 Ballot Drop Boxes open on October 7
 - Open for 30 days until November 5


Locations: ocvote.gov/options

Pop-ups: <u>ocvote.gov/pop-up</u>

Four Ways to Vote

- US Postal Service no postage necessary
- Ballot Drop Boxes
- Drop off in person at any Vote Center, including ROV
- Vote in-person at any Vote Center

More information: <a>ocvote.gov/voting







What offices are up for election?

- Party nominated election for U.S. President and Vice President
- Voter nominated elections for U.S. Senator (partial & full term), Congressional Representatives, State Senate, and Assembly
- Nonpartisan elections for County First District Supervisor, City offices, School District offices, Special District offices, and City and School District Measures.

More information: <u>ocvote.gov/elections</u>





- 573 unique ballot styles
- 171 Candidate Contests
- 409 Candidates
- 10 State Propositions and 30 Local Measures

Security and Integrity Measures

Orange County Elections are...



- Secure
- Accurate
- Transparent
- Accessible
- Fair





Security and Integrity Measures

- Physical
- Technical
- Process
- People



Security and Integrity Measures – Physical

- Badge access controls
- Auditable security seals on equipment
- Ballot drop boxes
 - Made of thick, secure metal
 - Bolted to concrete
 - Individually keyed





- Electronic voter check-in with near real-time updates
- Voter data is secured and encrypted while in transit and at rest
- All votes are cast on paper ballots
- Pre- & post-election confirmation of voting system software version
- Vote tally system is not connected to the internet
- Intrusion detection/prevention systems in place



- Voter File Maintenance Regular and consistent
- Ballot Handling Daily randomized routes, GPS tracking, radio communication with controlled chain of custody
- Signature verification of all Vote-by-Mail ballots
- Pre-election & post-election Logic and Accuracy tests
- 1% Manual Tally and Risk Limiting Audit
- Partnerships Federal, State, and Local law enforcement & DA



Voter Registration File Maintenance

- Perform all daily maintenance activities required by law
- Perform additional discretionary activities, including
 - Identification of duplicate voter registration files
 - Access third-party data to identify possible voter changes
 - Encourage voters to re-register to update their information and signature
- Performance Measurements:
 - 700,375 updates to voter registration records in 2023
 - 97,477 voters cancelled in 2023 (incl. 14,987 deceased)
 - Only 1.59% of the 2024 Primary Election ballots were undeliverable

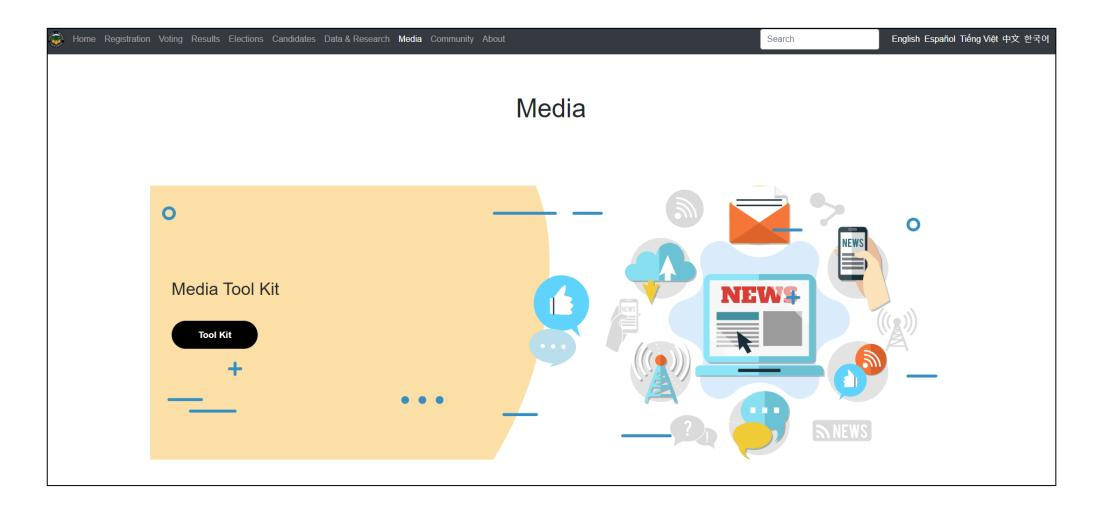


- Background checks on all employees
- Extensive training provided to all employees
- Two-person integrity for movement of ballots
- Use of DA Investigators, Sheriff's deputies, and security officers
- Command Center/Vote Center Help Desk
- Rapid deployment teams

Online Data Available

Media Kit







- Available online <u>ocvote.gov/media</u>
- Accurate and helpful election administration information
- Instructions about how to access resources and data
- Library of graphics, photos and videos



Data Central – Registration and Ballots Returned

ocvote.gov/datacentral

- Map Central Registration, Find My District, and Results <u>ocvote.gov/map-central</u>
- Election Results Results and What's Left to Process
 <u>ocvote.gov/results</u>

Data Central



Current Voter Registration

ocvote.gov/datacentral

- View Data
 - Voter Registration
 - 1,837,056 Voters*

lection Data Central	
Registration Ballots Results Maps Petitions Visualizations	
Current Registration Counts	
Total active voters	1,837,056
Total inactive voters (what are inactive voters?)	300,118
Change from yesterday	↑ 142
Change (%)	0.01
Secretary of State report of registration (9/6/2024)	1,798,405
Statewide	21,240,236
Military and overseas	9,085
Party Counts	
DEM	679,682
REP	624,362

Current Registration Counts

Total active voters

1,837,056

Party Registration on Data Central



ocvote.gov/datacentral

View Data

Party Counts

Registration Ballots Results Maps Petitions Visu	alizations
Current Registration Counts	
Total active voters	1,837,056
Total inactive voters (what are inactive voters?)	300,118
Change from yesterday	1 42
Change (%)	0.01
Secretary of State report of registration (9/6/2024)	1,798,405
Statewide	21,240,236
Military and overseas	9,085
Party Counts	
DEM	679,682
REP	624,362
AI	70,873
GRN	6,917
LIB	21,600
P-F	9,278
MISC	5,236
NPP	419,108

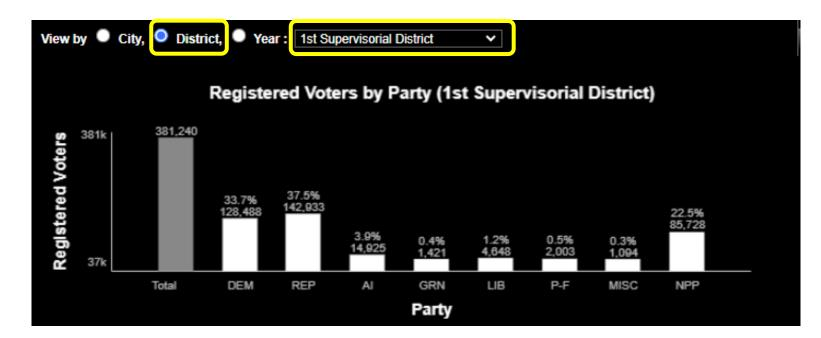
Party Registration on Data Central



ocvote.gov/datacentral

View Data

- City
- District
- Year



Ballots Returned on Data Central



<u>ocvote.gov/datacentral</u> View Data

- Ballots Issued
- Ballots Returned

Election Data Central Bailots Results 2024 1 esidential General Election Select ballots issued or returned: Ballots Issued Breakdown of countywide turne Ballots Issued Breakdown of countywide turne Ballots Returned Vote-by-Mail ballots 0 Military and overseas ballots 0 Total vote by-mail ballots returned Image: Countywide turned Vote-by-Mail ballots returned Image: Countywide turned Vide data vote by-mail ballots returned Image: Countywide turned Daily treakdown of vote by-mail ballots returned See Link Raw Count of In-Person Ballots Cast See Link Customized view by () Image: County of City Image: County of District : Select City	Orange County Registration Voting Results Data Media Community About	
2024 Lesidential General Election Select ballots issued or returned: Ballots Returned O Vote-by-Mail ballots Vote-by-Mail ballots O Military and overseas ballots Total vote-by-mail ballots returned () All ballots returned by party () ('indicates crossover ballots from "No Party Preference" voters) Daily breakdown of vote-by-mail ballots returned See Link Raw Count of In-Person Ballots Cast	Election Data Central	
Select ballots issued or returned: Ballots Returned Current Total Ballots Returned Ballots Issued Breakdown of countywide turn Ballots Returned Ballots Returned 0 Vote-by-Mail ballots 0 Military and overseas ballots 0 Total vote-by-mail ballots returned () 0 All ballots returned by party () 0 ('indicates crossover ballots from "No Party Preference" voters) See Link Daily breakdown of vote-by-mail ballots returned See Link Customized view by () ()	Ballots Results Maps Petitions Visualizations	
Current Total Ballots Returned Ballots Issued Breakdown of countywide turn Ballots Returned Vote-by-Mail ballots 0 Military and overseas ballots 0 Total vote-by-mail ballots returned () 0 All ballots returned by party () () (*indicates crossover ballots from "No Party Preference" voters) 0 Daily breakdown of vote-by-mail ballots returned See Link Raw Count of In-Person Ballots Cast See Link		
Breakdown of countywide turn Ballots Returned Vote-by-Mail ballots 0 Military and overseas ballots 0 Total vote-by-mail ballots returned i 0 All ballots returned by party i (*indicates crossover ballots from "No Party Preference" voters) Daily breakdown of vote-by-mail ballots returned See Link Raw Count of In-Person Ballots Cast See Link	Select ballots issued or returned: Ballots Returned	
Vote-by-Mail ballots 0 Military and overseas ballots 0 Total vote-by-mail ballots returned 0 All ballots returned by party 0 (*indicates crossover ballots from "No Party Preference" voters) 0 Daily breakdown of vote-by-mail ballots returned See Link Raw Count of In-Person Ballots Cast See Link	Current Total Ballots Returned Ballots Issued	
Military and overseas ballots 0 Total vote-by-mail ballots returned i 0 All ballots returned by party i 0 (*indicates crossover ballots from "No Party Preference" voters)	Breakdown of countywide turn Ballots Returned	
Total vote-by-mail ballots returned () 0 All ballots returned by party () (*indicates crossover ballots from "No Party Preference" voters) Daily breakdown of vote-by-mail ballots returned See Link Raw Count of In-Person Ballots Cast See Link	Vote-by-Mail ballots	0
All ballots returned by party () (*indicates crossover ballots from "No Party Preference" voters) Daily breakdown of vote-by-mail ballots returned See Link Raw Count of In-Person Ballots Cast See Link Customized view by () (*indicates crossover ballots cast	Military and overseas ballots	0
(*indicates crossover ballots from "No Party Preference" voters) Image: Constant of the second s	Total vote-by-mail ballots returned 🕧	0
Daily breakdown of vote-by-mail ballots returned See Link Raw Count of In-Person Ballots Cast See Link Customized view by () Image: Customized view by ()	All ballots returned by party 👔	
Raw Count of In-Person Ballots Cast See Link Customized view by () Image: Customized view by ()	(*indicates crossover ballots from "No Party Preference" voters)	
Customized view by 👔	Daily breakdown of vote-by-mail ballots returned	See Link
	Raw Count of In-Person Ballots Cast	See Link
City, District : Select City	Customized view by 👔	
	City, District : Select City	

Map Central

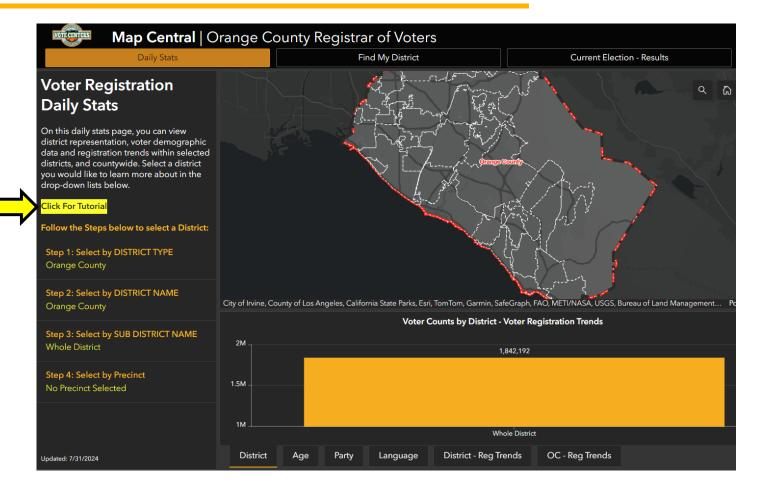


Map Central

ocvote.gov/map-central

View Data

- Click for Tutorial
- Daily Registration
- Find My District
- Election Results



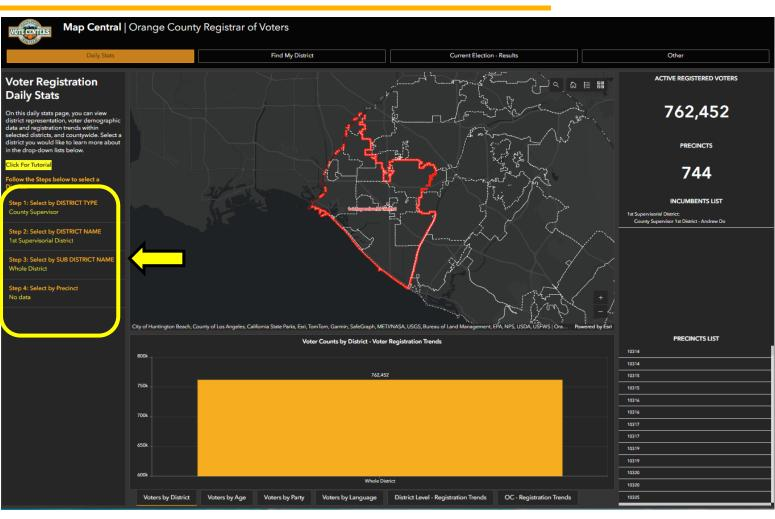


Daily Registration on Map Central



<u>ocvote.gov/map-central</u> View Data

- District Type
- District Name
- Sub District Name
- Precinct



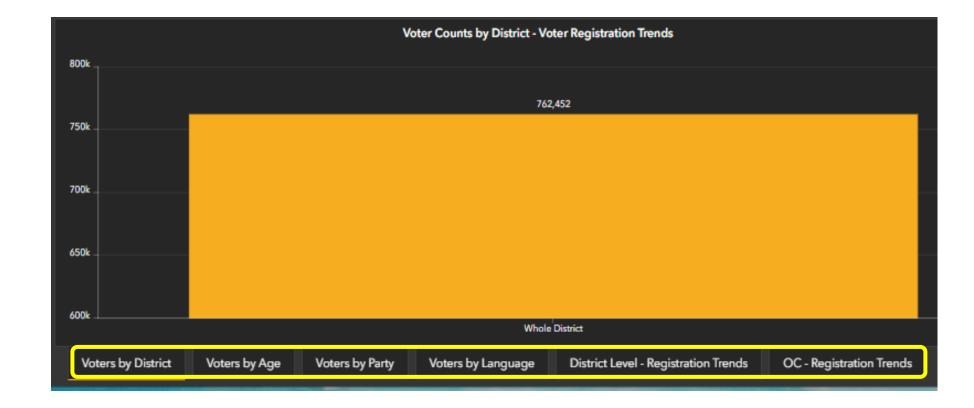
Daily Registration on Map Central



ocvote.gov/map-central

View Data

- District
- Age
- Party



District Registration on Map Central



ocvote.gov/map-central

View Data

• District

800k		Vote	er Counts by District - Vote	r Registration Trends	
			762,45	52	
750k					
700k					
650k					
600k					
	Whole District				
Voters by District	Voters by Age	Voters by Party	Voters by Language	District Level - Registration Trends	OC - Registration Trends

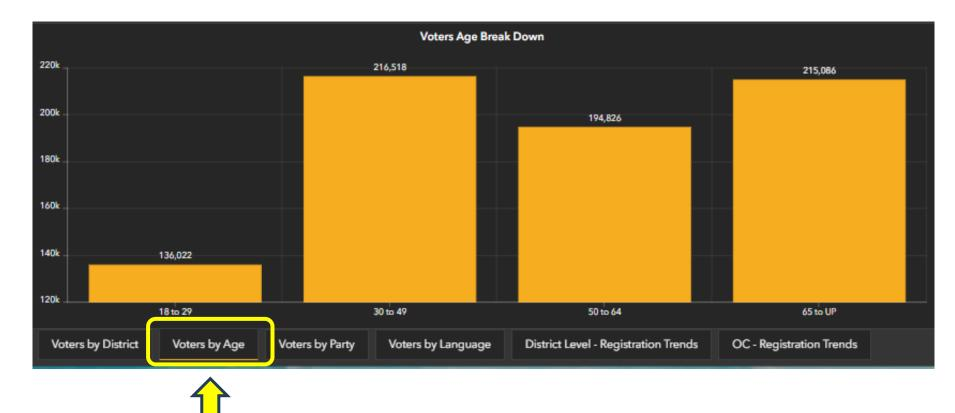
Age Group Registration on Map Central



ocvote.gov/map-central

View Data

• Age



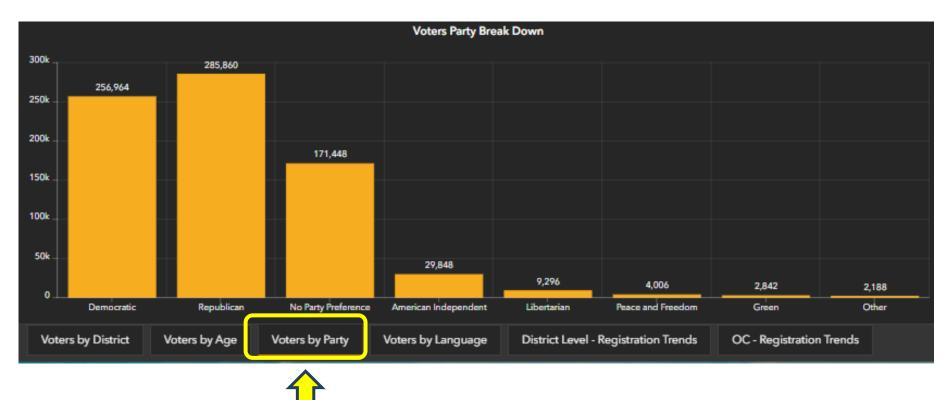
Party Registration on Map Central



ocvote.gov/map-central

View Data

• Party

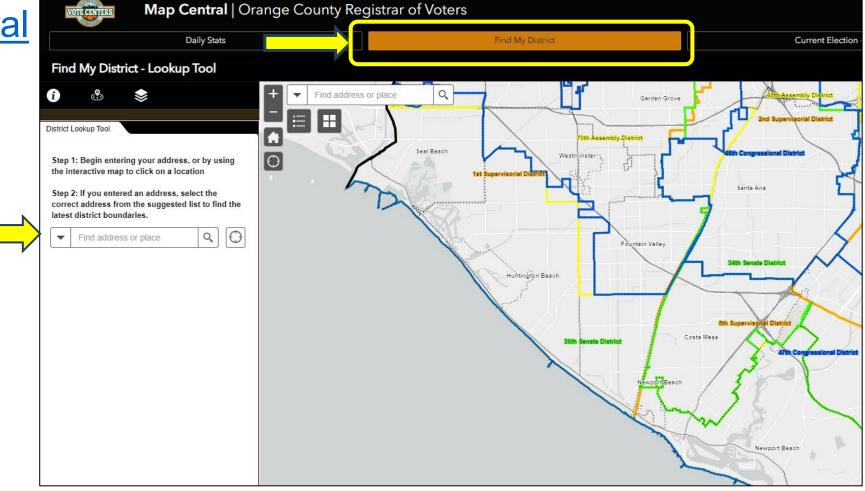


Find My District on Map Central



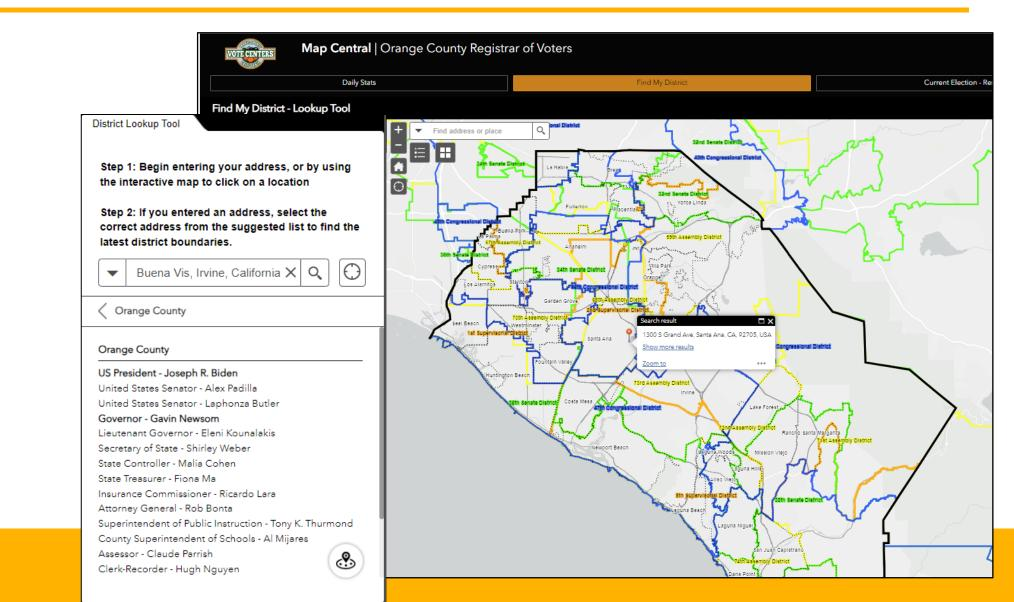
ocvote.gov/map-central

- Find My District
- Enter Address





Find My District on Map Central



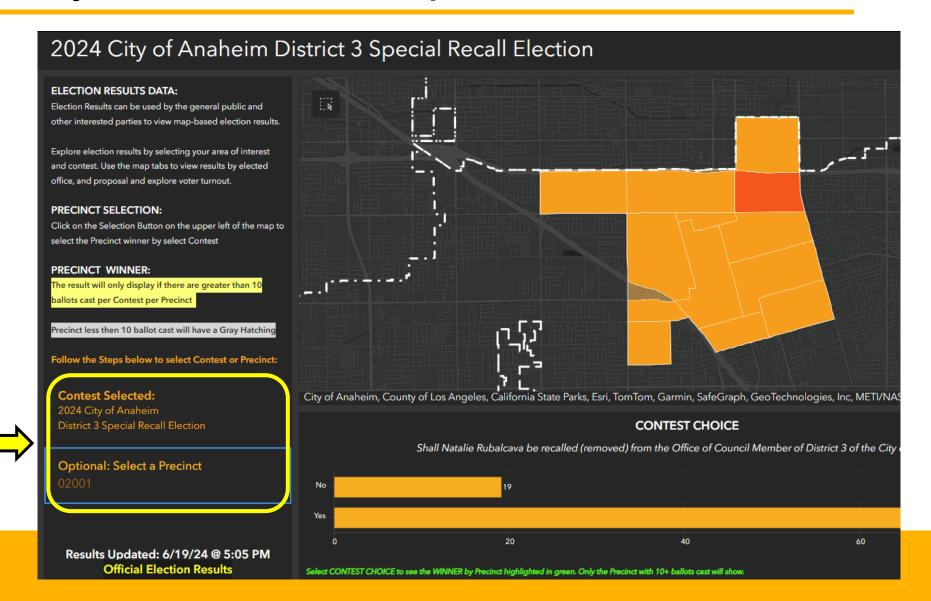


Results by Precinct on Map Central



Results by Precinct on Map Central







Results by Precinct on Map Central



Results

Reporting Schedule and Ballots Left To Process



ocvote.gov/results	Home Registration Voting Results Elections Candidates Data & Research Med	ia Community About	Search English Español Tiến
View Data		Results	
 Results 	Election Results Fast, accurate, and detailed election results at your fingertips. Customize f	row you view election results and more.	
	Current Election Results	Customized Election Results View	Election Results Archives

Election Results



Website Updated: 6/19/2024 4:18:31 PM	C Refresh Display	Auto-Refresh				
2024 City of Anaheim District 3 Special Recall Election						
Results Precincts Reporting	Voter Turnout Rep	oorts 🛛 🖬 Like 🕺 Post				
OFFICIAL ELECTION RESULTS						
VOTER TURNOUT	PRECINCTS REPORT					
	^{0,018} 100%	Partially Reporting0Fully Reporting16Total Precincts16				
List Slideshow 🗐 🕓 🌐		G Customize Viewing Results				
S	Showing 1 of 1 contests					
 Shall Natalie Rubalcava be recalled District 3 of the City of Anaheim? (VOTE FOR 1) 	ed (removed) from the Office of C	ouncil Member for				
No	3,240 53.87%					
Yes	2,775 46.13%					



Reporting Schedule and Ballots Left To Process

	Results	
Election Results		
Fast, accurate, and detailed election results at your fingertips. Customiz	e how you view election results and more.	
Current Election Results	Customized Election Results	Election Results Archives
View	View	View

Detail Data and Reports

Election Night Operations

Detailed district reports for the election.

Election Night Reporting Schedule

Election night monitoring and live video broadcast.

View the Election Night Reporting Schedule.



Results Reporting Schedule

Home Registration Voting Results Elections Candidates Data & Research Media Community AL							
e / Election Results Reporting Schedule / Revisions / 24331 / Revision of Election Results Reporting Schedule from Sat, 02/24/2024 - 14:16							
		E	Election Results Reporting Schedule				
March 5, 202	March 5, 2024 Presidential Primary Election Results Reporting Schedule						
Tuesday, Marcl	h 5th 8:05 p.m.	First Election Night unofficial results (vote-by-mail ballots only).					
Tuesday, Marci	h 5th 9:30 p.m.	First unofficial in-person voting results.					
Tuesday, Marcl	h 5th 10:00 p.m.	Second unofficial in-person voting results.					
Tuesday, Marcl	h 5th 10:30 p.m.	Third unofficial in-person voting results.					
Tuesday, Marcl	h 5th 11:00 p.m.	Fourth unofficial in-person voting results.					
Tuesday, March	h 5th 11:30 p.m.	Fifth unofficial in-person voting results (tentative last results, but updates will continue until all Vote Centers have reported)					
Wednesday, M	arch 6th 5:00 p.m.	First update following Election Night					
Updates will c	Updates will continue each weekday by 5:00 p.m. during the canvass period until the last official results are posted.						
15370 views							
、 ♀ f y ◎ □							



Reporting Schedule and Ballots Left To Process

m Veting Results Elections Candidates Data & Research Media Community About Nection Results / Election Results Reporting Schedule		Search English E		
	Election Results Reporting Schedule			
June 4, 2024 City of Anaheim District 3 Special Recall Election Tuesday, June 4th 8:05 p.m. Tuesday, June 4th 9:30 p.m. Second Election Night unofficial results (vote-by-mail ballots only). Tuesday, June 4th 9:30 p.m. Second Election Night unofficial results (tentative last results for th evening - check the results page for update times on election night Wednesday, June 5th 5:00 p.m. First update following Election Night	he tt) continue each weekday by 5:00 p.m. durin Popular Links	ts are posted. Popular Links		
	Election Results Reporting Schedule Election Night Operations	Election Results Reporting Schedule Election Night Operations	Detailed Data and Reports What's Left to Count Final Ballots to Count	
				Orange County R

Ballots Left To Process



Regist	stration Voting Results Elections Candidates Data & Research Media Community About Search	English Español Tiếr
at's Le	eft to Process	
	What's Left to Process	
	*IMPORTANT DISCLAIMER: Ballot estimates will expand as eligible ballots (mailed on or before Election Day) are received via USPS and ballots deposited in official dro Election Night) are received and processed.	rop boxes (prior to 8PM on
	Note: These estimates were prepared based on averages and will be adjusted following additional detailed sorting.	
	Estimate of Ballots Left to Process Click here to see an estimate of the total ballots left to process.	
	Vote-by-mail Ballots received on or before Election Day via mail left to process Click here to see an estimate of vote-by-mail ballots left to process.	
	Ballots Returned at Drop Boxes Left to Process Click here to see an estimate of ballots returned at drop boxes left to process.	
	Duplicated Ballots Left to Process Click here to see ballots that require duplication left to process.	
	*Eligible Vote-by-Mail Ballots Received After Election Day Left to Process Click here to see an estimate of eligible vote-by-mail ballots received after Election Day left to process. These numbers can fluctuate, and reflect eligible vote-by-mail bal after Election Day.	allots received up to 72 hours
	Conditional Voter Registrations Left to Process Click here to see an estimate of eligible conditional voter registrations left to process. These numbers include voters who registered and voted after the close of registrati	tion.



- Saturday, October 5, 2024: Vote-by-Mail Ballot Mailing Begins
 - Visuals of ballots on pallets being loaded for transport to USPS for mailing on Monday, October 7, 2024
- Monday, October 7, 2024: Early Voting Begins
 - OC ROV office open for in-person voting
 - Ballot drop-off locations open
- Tuesday, October 8, 2024: Testing and VBM Ballot Processing Begins
 - Creation and scanning of test ballots for Logic and Accuracy Test
 - VBM ballot processing includes sorting, signature verification



- Saturday, October 26, 2024: 38 Select Vote Centers Open for 11 Days
 - Visuals of Vote Centers opening
 - Set up visuals available
- Tuesday, October 29, 2024: Media Tour at OC ROV
 - Guided tour of ballot-processing center
 - TV stand-ups with OC Registrar
- Saturday, November 2, 2024: 146 Additional Vote Centers Open for 4 Days
 - Visuals of Vote Centers opening and set up

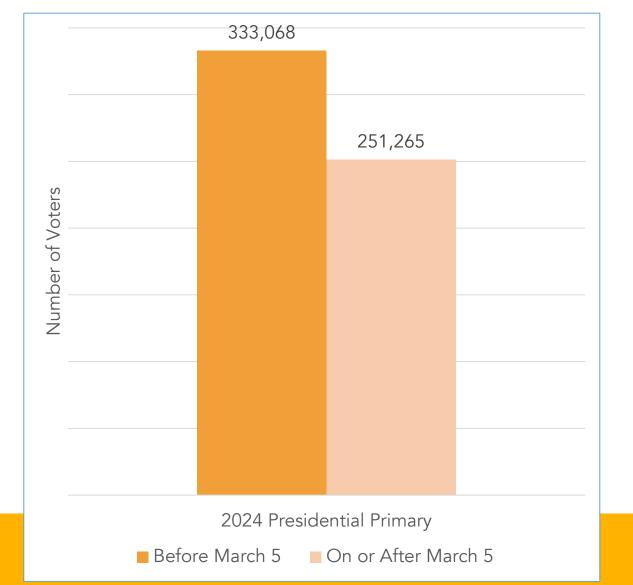


- Tuesday, November 5, 2024: Election Day
 - Ballot processing and counting at OC ROV
 - Results starting at 8:05 p.m., followed by 9:30 p.m., and then each half hour until all precincts have been reported on election night
- Wednesday, November 6, 2024: Official Canvass Begins
 - VBM ballot processing and counting continues
 - Audits and post-election testing of election equipment and software
 - Daily schedule available <u>ocvote.gov/observe</u>

Expanded Ballot Processing Capacity

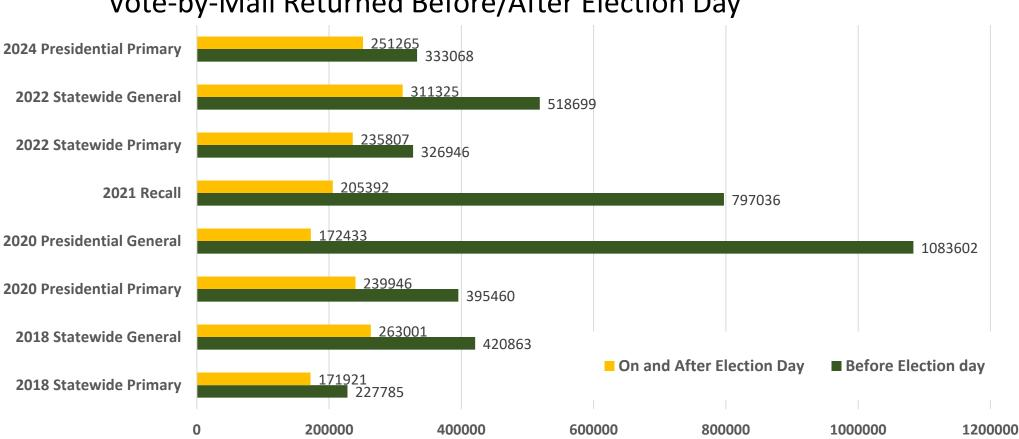


Vote-by-Mail Returned Before/After Election Day





Vote-by-Mail Returned Before/On Election Day



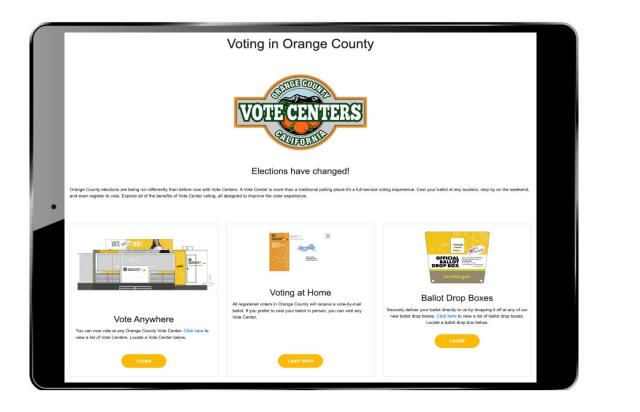
Vote-by-Mail Returned Before/After Election Day



- County invested \$4.1 million on vote-by-mail ballot processing equipment
- Results in 2024 Presidential Primary Election
 - Early ballots in drop boxes started process same-day
 - 91% of early ballots in first results (up from 85% in Nov. 2022)
 - By E+7, counted 96% of all ballots (up from 89% in Nov. 2022)

Contact Us







Registrar of Voters 1300 S. Grand Ave. Bldg C, Santa Ana



Online ocvote.gov



Live Chat ocvote.gov/chat



Call – Media 714-567-5197



Email - Media mediasupport@ocvote.gov







